Installation Dimensions

R 200 250 300 350 400 450 500 550 600 Н 545 645 747 845 945 1045 1145 1245 1345 D 415 465 515 565 615 665 715 765 815 K 920 1080 1240 1400 1560 1720 1870 2020 2175

Links per m = 7

Chain length = $\frac{S}{2} + K$

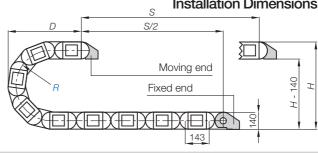
Fixed end

E4.1 | Series 1640·R1608

Pitch = 143 mm

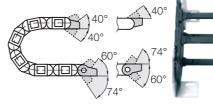
Moving end

The required clearance height is $H_F = H + 100$ mm (with 5,0 kg/m fill weight). Please consult igus® if space is particularly restricted.



16000.1 16000.2 16000.10 16000.21 80 30 30 B. Bi -Ë 110 110 15 16000.11 16000.20

Mounting Brackets Moving end 16000.2

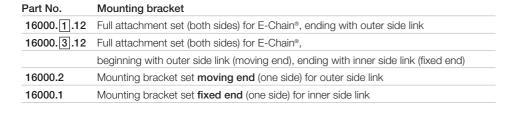


Fixed end 16000.1

Mounting bracket made of steel, 2-piece, pivoting

Note mounting brackets:

Depending on the E-Chain® length, the carrier will end with outer or inner side links. For the best appearance, make sure the chain ends with outer side link whenever possible. An odd number of links will always end with outer side links.







Interior Separation next page



This E4 Series is a low-noise version



Extender crossbars available



SnapClip for sidemounted E- Chains®

Additional Features

For more features see link below









